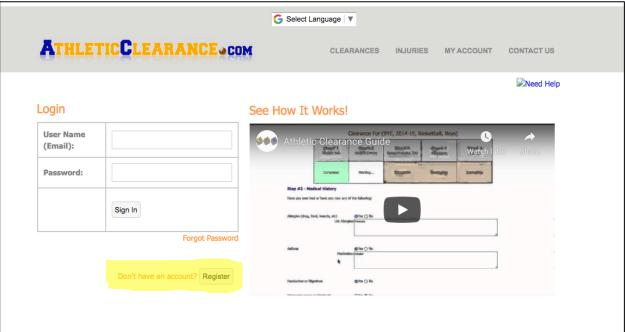
Online Athletic Clearance

1. Visit www.AthleticClearance.com and choose your state.



- 2. Watch quick tutorial video
- 3. Register. PARENTS register with valid email username and password. You will be asked to type in a code to verify you are human. If this step is skipped your account will not activate. (If this step is skipped, please contact us to activate your account)



- 4. Login using your email address that you registered with
- 5. Select "New Clearance" to start the process.

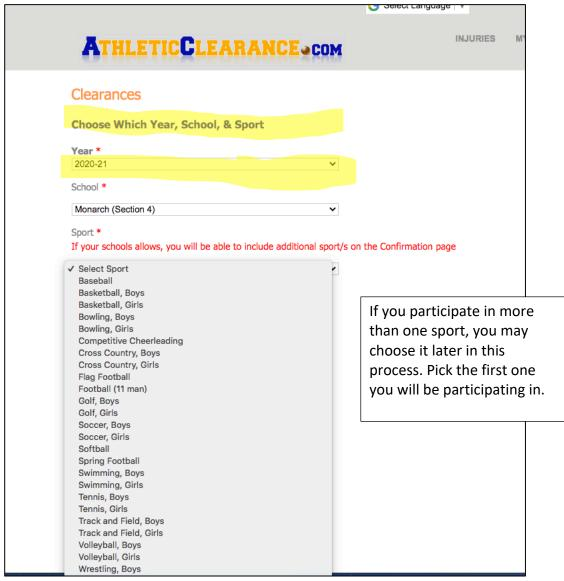


6. Choose the School Year in which the student plans to participate. Example: Football in Sept 2020 would be the 2020-2021 School Year.

Choose the School at which the student attends and will compete for.

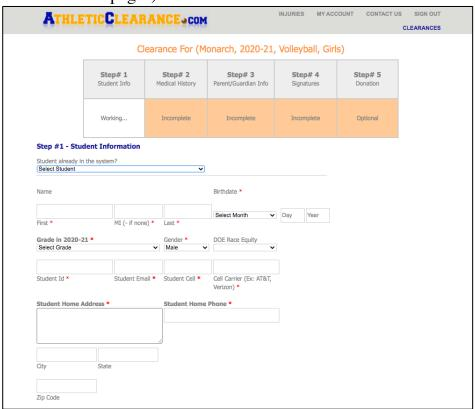
Choose Sport

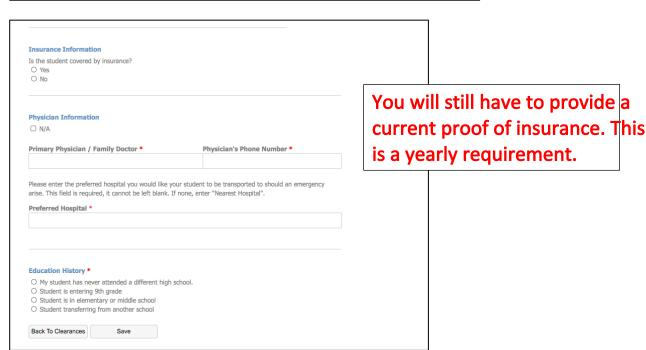
Click on Submit when done.



7. Complete all required fields for Student Information, Educational History, Medical History and Signature Forms. (If you have gone through the AthleticClearance.com process before, you will select the Student and Parent/Guardian from the dropdown

menu on those pages)

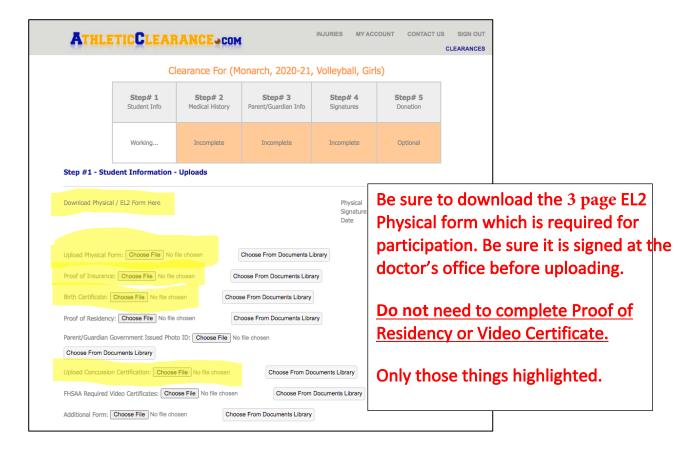




Download the Physical / EL2 Form Your clearance will not be complete without it.

Checklist for requirements for clearance:

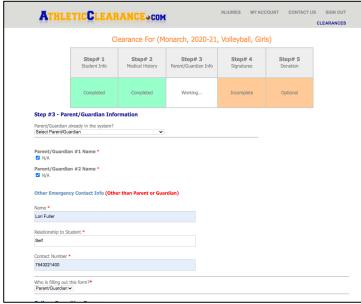
- o Current Physical, completed on the FHSAA Physical Form:
 - > FHSAA form available online.
 - Please include ALL THREE PAGES, even if the third one is not filled out by the doctor's office.
 - > Physical must be stamped by the doctor's office.
- Current proof of insurance (copy of card) which is required every year.
- New students who have NOT participated in athletics at Monarch before, and incoming 9th grade students will need to upload a copy of their birth certificate.
- o FHSAA Concussion Video Certificate
- FHSAA Heat Illness Certificate
- FHSAA Sudden Cardiac Arrest Certificate
- NEW: Covid-19 Waiver Form
- Parents/Guardians and the student must complete the online registration forms
- Must have at least a 2.0 unweighted GPA to be eligible.
- If student/athlete has come from a different school, other than the middle school, a
 GA4 form must be completed.



8. Be sure to complete all medical history information.

9. Parent/Guardian Information

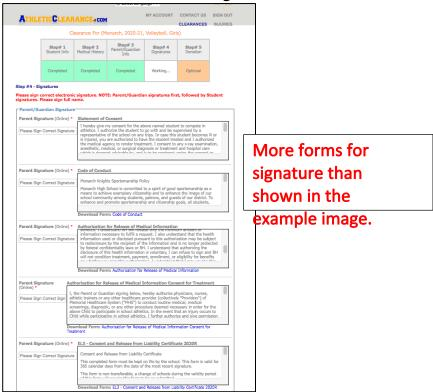
Please enter information for both a Parent/Guardian and Other Emergency Contact. This information is accessible by the coach if a student/athlete were to get injured or the coach needs to get in contact with the parent/guardian.



10. Complete all of the online signatures for participation:

- Statement of Consent
- Code of Conduct
- Authorization for Release of Medical Information
- Authorization for Release of Medical Information Consent for Treatment
- EL3 Consent and Release from Liability Certificate 2020R
- EL3 Consent and Release from Liability Certificate for Concussions 2020R
- EL3 Consent and Release from Liability Certificate for SCA & Heat-Related Illness 2020R
- EL3 FHSAA Established Rules and Eligibility 2020R
- Sportsmanship Policy

And have the student/athlete sign the same forms.



11. **100% Optional Donation** to your athletic program or pay participation fees (private schools only).

12. Click on the Print Friendly Page link and print the Monarch Registration acknowledgement. Please both the student/athlete and the parent/guardian sign, scan and upload this page.



If you would like to register for additional sports/activities you may check off those sports below the Confirmation Message. Electronic signatures will be applied to the additional sports/activities. **PLEASE ONLY CHOOSE SPORTS THAT YOU WILL ACTUALLY PLAY.

- 13. All of this data will be electronically filed with Athletic Clearance online.
- 14. All signatures, paperwork, and information will be verified by one of the Athletic Administrative staff.
- 15. Also required every year: Proof of Insurance. Please upload a picture or scan of the student's insurance coverage.
- 16. FHSAA Physical form: <u>all three pages</u> must be uploaded regardless if the third page is completed by the doctor. <u>Also, there must be a doctor's office stamp on the form as a verification.</u>